082

Meeting notes for the meeting of the Community Forum 4 June 2015, 6pm

Cambridge Room, Canterbury Club, Christchurch

r				
	Present:	Community Forum members: Richard Ballantyne, Betty Chapman, Weng Kei Chen, Martin Evans, Wendy Gilchrist, Maria Godinet-Watts, Ruth Jones, Tom McBrearty, Trevor McIntyre, Lesley Murdoch, Jocelyn Papprill, Faye Parfitt, Patricia Siataga, Emma Twaddell, Suzanne Vallance, Brian Vieceli, Amanda Williams, Siong Sah (John) Wong, Darren Wright		
	Apologies:	Community Forum members:		
		Leah Carr, Phil Clearwater, Gill Cox, Rachael Fonotia, Deborah McCormick, John Peet, Rachel Vogan		
		Hon Nicky Wagner, Associate Minister for Canterbury Earthquake Recovery		
		Benesia Smith, Deputy Chief Executive, Strategy and Governance, CERA		
		Sheridan Smith, Ministerial and Executive Services Director, CERA		
	Chair:	Darren Wright		
		Dr Billy O'Steen, lecturer, University of Canterbury (first item only) Helena Power, student, University of Canterbury (first item only) Meredith Warder, student, University of Canterbury (first item only) Sarah Cox, student, University of Canterbury (first item only) Nicole Wehner, student, University of Canterbury (first item only) Nike Scott, Acting Manager, Ministerial and Executive Services, CERA Tracy Norfleet, Senior Advisor, Ministerial and Executive Services, CERA		
	Agenda			
	University o	of Canterbury Students' Youth Representation Presentation		
	Joint pres	sentation by students with support from Dr Billy O'Steen		
	Discussion:			
Relea	recovery with discussion, st – An Introduc about their e	tated that previously he discussed youth representation in the Dr Billy O'Steen of the University of Canterbury. Following this tudents in Dr O'Steen's CHCH 101 course, Rebuilding Christchurch tion to Community Engagement in Tertiary Studies, surveyed youth engagement and involvement in the recovery. The team of four boduced themselves and gave a joint presentation on their project.		
	The presentation is at Attachment A			

2. Helena Power explained that the project's "mission" was to collect information

The presentation is at Attachment A.

about where to find young people, their various routines, and their willingness to participate in future surveys. Survey questions included age, suburb lived in, common "hang out spots," how free time is spent, willingness to participate in future surveys, and whether their voice is being heard by council.

- 3. The Community Forum heard that the survey focused on youth aged 18-30, which were divided into three categories: Team 1 Young Families, Team 2 Young Professionals (identified through alumni networks) and Team 3 Non-parents / Non-professional Youth (eg, Christchurch Polytechnic Institute of Technology students, tradespeople and unemployed youth). Groups of 7-12 students conducted surveys in person and online over a two week period. For inperson surveys, Team 1 went to kindergartens, daycare, malls and events. Team 2 went to social groups, bars, and alumni networks. Team 3 used bus lines, the bus interchange and malls.
- 4. Meredith Warder presented the survey results for Team 1 Young Families. The distribution of young families was fairly even across suburbs except for Linwood, and it was difficult to find parents under age 25. They normally go with their families to parks and farmer's markets, and they normally stay at home with their friends. Approximately 75 per cent indicated they would take a future survey, and they would prefer it to be available online. When asked whether they felt their voice was heard by the Christchurch City Council (the Council), many responded by asking how they can express an opinion to the Council.
- 5. Sarah Cox presented the survey results for Team 2 Young Professionals. Most respondents lived in Ilam, Riccarton and central Christchurch and spent their free time in bars and playing social sports. When asked whether they felt their voice was heard by the Council, an overwhelming 80 per cent 'no' response was received. Very few responded to the online survey (approximately 20 responded online). Several event suggestions were received, especially for outdoor events.
- 6. Nicole Wehner presented the survey results for Team 3 Non-parents / Non-professional Youth. A wide range of occupations and hometowns were represented, and most respondents lived in Riccarton, Shirley and central Christchurch. They spent most of their free time at bars, cafes and gyms. They receive news mostly through the internet (and particularly, through Stuff which does not have a lot of local community content). Approximately 40 per cent were aware of the Council's plan for the city, and 56 per cent think they will be in Christchurch in five years. Not being from Christchurch was the largest factor in not feeling engaged, regardless of occupation or age. All unemployed respondents and construction workers aged 18-24 that were not from Christchurch felt their voice was not being heard.

The presentation concluded, and Forum members asked the following questions:

- Were deprived families and those experiencing hardship contacted? (They may have been, but this was likely to have occurred during in person surveys in public places and cannot be determined from survey data.)
- Was multi-cultural data gathered? (*No, resources did not allow for this level of demographic analysis.*)
- Were church groups involved? (*Team 2 identified a handful of youth who*

belonged to church groups.)

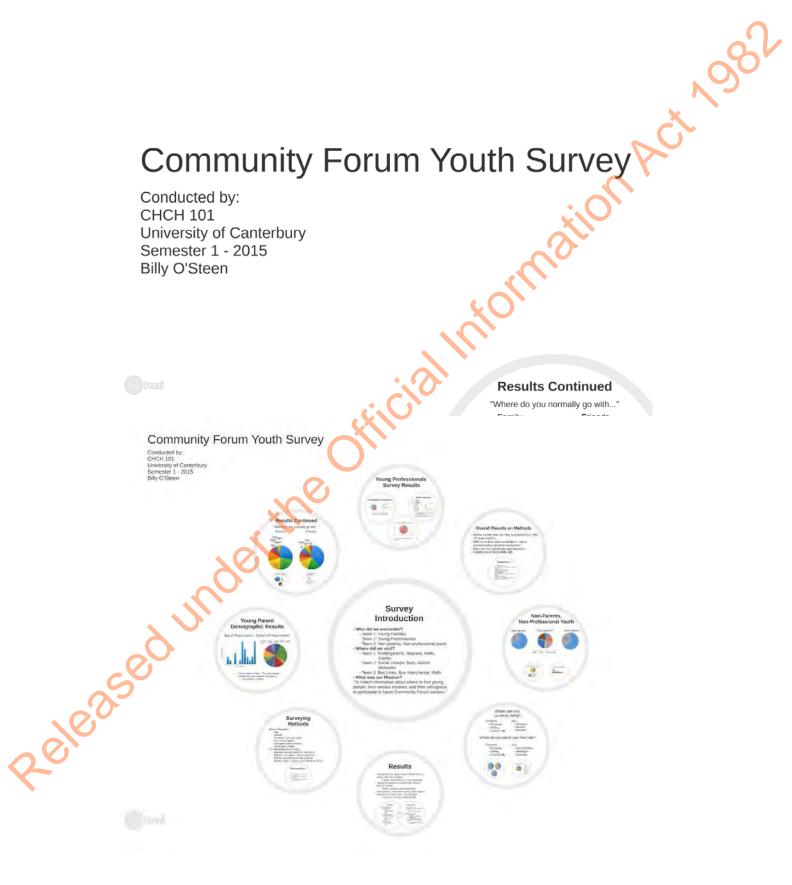
	• Was an analysis done to determine whether survey responses would have differed between now and before the earthquake, especially in terms of whether they felt they were being heard by the Council? St Albans was surveyed pre-quake and 90 per cent said that they did not feel the Council heard them, so it would be interesting to know if this has improved. In addition, it would also be good to know if people felt their feedback on projects like the bus exchange are being heard and incorporated. (<i>Those who felt they'd been heard tended to be young parents, as they were making an effort to improve things for their children. This is a good question for a future survey.</i>)	N982
	• Why do 44 per cent of respondents think they will not be in Christchurch in five years? Was the survey team surprised? (<i>No, youth aged 18-30 are</i> <i>mobile and cannot predict where they will be yet. The survey team noted</i> <i>they are in the same age range as those surveyed, and had they taken</i> <i>the survey, they would have had the same results to this question.</i>)	
	• Were sporting clubs and groups contacted, especially for young families? (This is a good idea and could be done for a future survey. Non- parent/non-professional youth were contacted through bars and gyms which may also be a sport-related avenue.)	
	• Can the information from the survey be shared? (Yes, all the information is in Excel and can be shared with the Forum members, along with tonight's presentation.)	
	8. The Chair commended the students' project and presentation. He suggested that this be a starting point of discussion about youth engagement and involvement in the recovery and that the student resource be used for more information in the future (eg students taking the next 101 course can work with the Forum members to develop further questions for a future survey). The Forum members agreed with this suggestion.	
	Decisions taken:	
	 The Community Forum agreed to continue its dialog with current and future students in Dr O'Steen's 101 course at the University of Canterbury, including working with them to develop additional questions for future surveys about youth engagement and involvement in the recovery. 	
	Feedback on the draft Community Forum Report	
	Darren Wright, Community Forum Chair	
	Discussion:	
rele	1. The Chair stated that earlier in the week, the Minister for Canterbury Earthquake Recovery presented to the Advisory Board on Transition and had commended the Forum for their work.	
	2. The Forum was informed that the Minister for Canterbury Earthquake Recovery is looking to attend the next Community Forum meeting on 18 June 2015, and the Community Forum Report will be provided to him ahead of the meeting. The presenter explained that at the end of the discussion, Forum members should be comfortable with the draft Report so it can be provided to the Minister and the	

Associate Minister.

- 3. The Chair made the following comments on the Draft Report:
 - The draft Report is comprehensive, but there is some repetition and it needs more 'word-smithing' and editing. Perhaps CERA's Communications Team can assist.
 - A final version of the Report may be publicly released on CERA's website.
 - Should a photo of the current members be included? (Following discussion, the Forum members decided not to include a photo in the draft Report, but the Chair agreed to forward the photo to any member who wishes to have it for their records.)
 - The cover should be updated from April to June 2015.
 - Some of the tables need to be updated to the current year or where possible, to the end of March 2015.
 - There should be an Executive Summary before the Chair's Foreword.
 - The Minister may wish to have a Minister's Foreword.
- 4. Forum members made the following comments on the Draft Report:
 - Should the report be historical? (The Chair stated that the Report should achieve two things: it should answer the question of what the Forum has achieved and put this on paper, and it should address the Forum's transition and lessons learned.)
 - Some things have not been said in the report. For example, it took some time for respect to be established between the Forum and the community served, and the relationship between the Forum and presenters has also evolved over time. This was a challenge at the start of the Forum, especially when it was 'finding its feet' and seeking guidance from the Minister. This contributed to a slower pace of progress than the Forum members had hoped for in the early days. Clarifying the purpose of a Community Forum at an early stage is important, and this should be noted if the draft Report is to be used for future recovery efforts.
 - Can the information in the draft Report be taken back to individual communities to inform them of the Forum's work and increase communication with these communities? (*The Chair 'parked' this item pending future discussions around the public release of the document.*)
 - How widely will the final Report be distributed? (The Chair stated that initially, the final Report will be distributed to the Forum members and the Minister. However, as it is subject to the Official Information Act 1982, it may be useful to proactively release the Report subject to the Minister's agreement. There is nothing in the Report that cannot be released, but it should be reviewed by CERA's Communications Team.)

5. The Chair ar	0	
Decisions taken:		, ogi
 taken: 1. In addition to the editing and formatting changes to the draft Community Forum Report discussed at tonight's meeting, the Forum members agreed to the following next steps: Any further changes from the Forum members should be forwarded by email to the Chair by COB Friday 5 June 2015. The Chair will compile the revisions and forward them to the secretariat by Monday 8 June 2015. The secretariat will finalise the Report and ensure an independent review for word smithing. The final Report will be provided to the Chair to review during the week of 8 June 2015. Subject to the Chair's sign-off, the final Report will be forwarded to the Minister ahead of his attendance at the next meeting. Proactive release of the final Report on CERA's website can be discussed with the Minister 		
Meeting closed:	8.11pm	
Next meeting:	18 June 2015	
sedund		
	5. The Chair and and made edi Decisions taken: 1. In addition to Report discu following next • Any fu email • The C by Mo • The So for wo • The fin 8 June • Subject Ministe • Proace discus	5. The Chair and Forum members then discussed the draft report page-by-page and made editing and formatting changes as needed. Decisions taken: 1. In addition to the editing and formatting changes to the draft Community Forum Report discussed at tonight's meeting, the Forum members agreed to the following next steps: • Any further changes from the Forum members should be forwarded by email to the Chair by COB Friday 5 June 2015. • The Chair will compile the revisions and forward them to the secretariat by Monday 8 June 2015. • The secretariat will finalise the Report and ensure an independent review for word smithing. • The final Report will be provided to the Chair to review during the week of 8 June 2015. • Subject to the Chair's sign-off, the final Report will be forwarded to the Minister ahead of his attendance at the next meeting. • Proactive release of the final Report on CERA's website can be discussed with the Minister. Meeting 8.11pm

Attachment A University of Canterbury Students' Youth Representation Presentation



Survey Introduction

- Who did we encounter?

- Team 1: Young Families
- Team 2: Young Professionals
- Team 3: Non-parents, Non-professional youth
- Where did we visit?
 - Team 1: Kindergartens, Daycare, Malls, Events
 - Team 2: Social Groups, Bars, Alumni Networks
 - Team 3: Bus Lines, Bus Interchange, Malls

- What was our Mission?

"To collect information about where to find young people, their various routines, and their willingness to participate in future Community Forum surveys."

Surveying Methods

Survey Questions

- Age
- Suburb
- Common hang out spots
- How time is spent
- Willingness to participate
- Voice being heard
- Interviewed people in public
 - Approached and asked for their time
 - Relaxed situations= More responses
 - Politely rejected those not qualified
 - Some locations more successful than others

Demographics

Young Families
 - 18 to 30 year old couples/parents
 Young Professionals
 - Alumni from various universities
 All other youths

Prezi

elease

Demographics

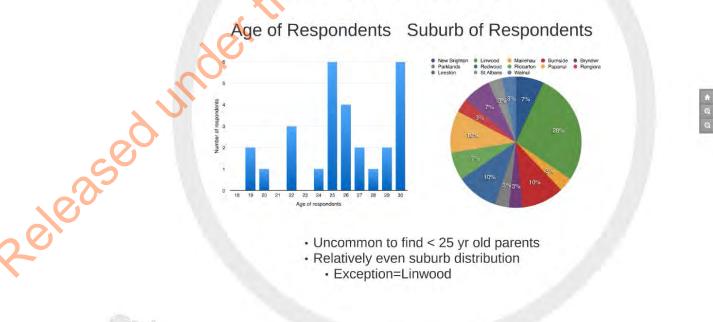
- Young Families
 - 18 to 30 year old couples/parents
- Young Professionals

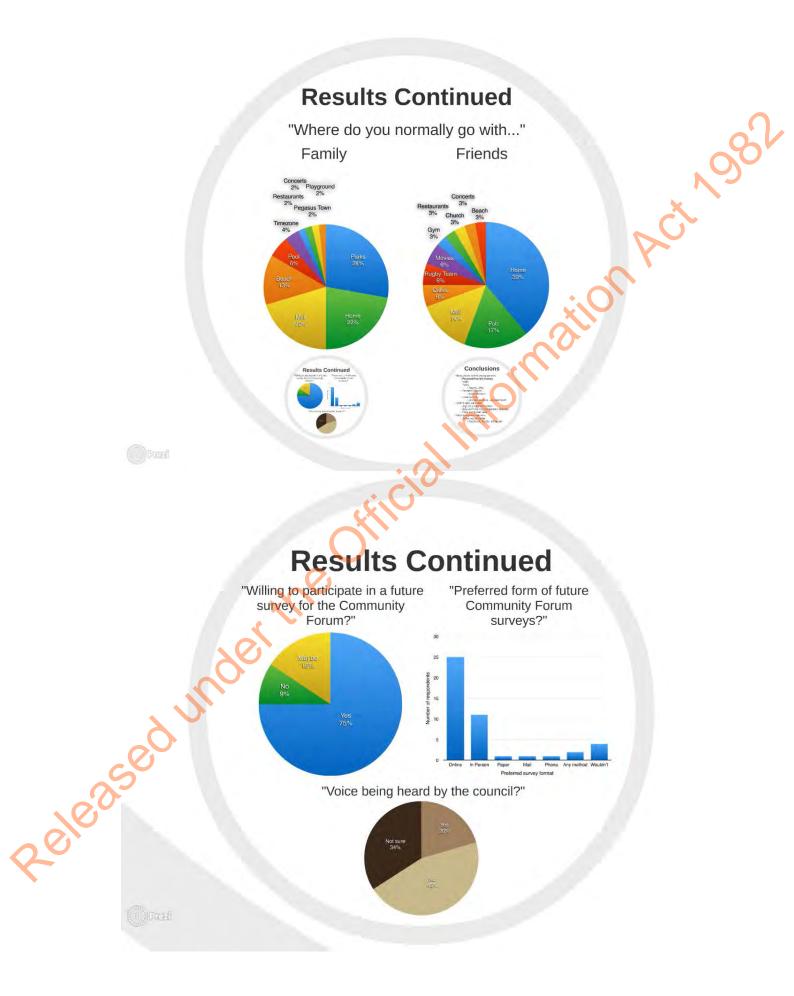
 Alumni from various universities

 All other youths

 CPIT students, unemployed, and
 - blue collar workers

Young Parent Demographic Results





Conclusions

- Best places to find young parents
 - Personal/friend's homes
 - Malls
 - Parks
 - Hagley, Jelly
 - Farmer's Market
 - Bush Gardens
 - Local schools
 - Linwood Avenue, Linwood North

ion Act 1987

- Online data collection
 - Highest preferred method
 - Stay-at-home couples/parents included
 - Their turf in their time
- How to express opinions
 - Utilize social media
 - Facebook, Twitter, Instagram

O) Prezi

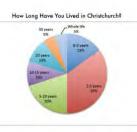
Released


Young Professionals



Very few people actually feel heard in the community

Demographic Information



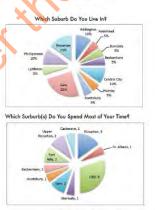


 Targeting 18-30 yr olds, received responses from a wider spectrum

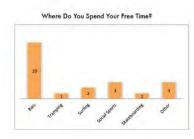
Do You Feel Your Vo

1981

Time allotment



Released



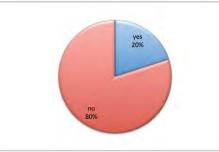
- Young Professionals spend most of their time in the CBD/Riccarton.
- Young Professionals spend most of their free time at bars or playing social sports.

 Young Protessionals time at bars or playir

çt 1982

♠ © অ





Very few people actually feel heard in the community

(D)Pred

Overall Results on Methods

- Online survey was not very successful (i.e. only 20 respondents)
- With more time and connections, online
- surveying may be more successful.
- Bars are not specifically approachable.
- Events would be a better bet.

Suggestions

Events around the city
 Farmer's market - set up a booth, have a table survey
 Concerts @ Homby arena
 Christchurch food trucks
 Go Green Expo
 Festivals likk the Te Matatini Kapa Haka
 festival
 Hazed in the Square
 Events that target specific communities:
 Lyttleton Festival of Lights

Prezi

Released

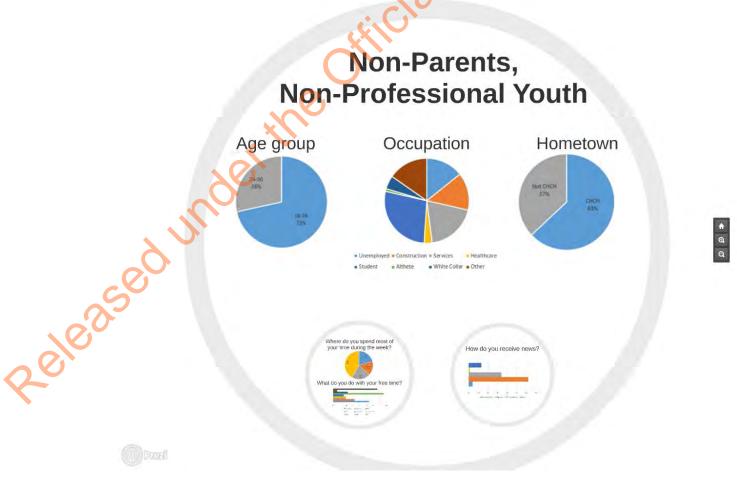
Suggestions

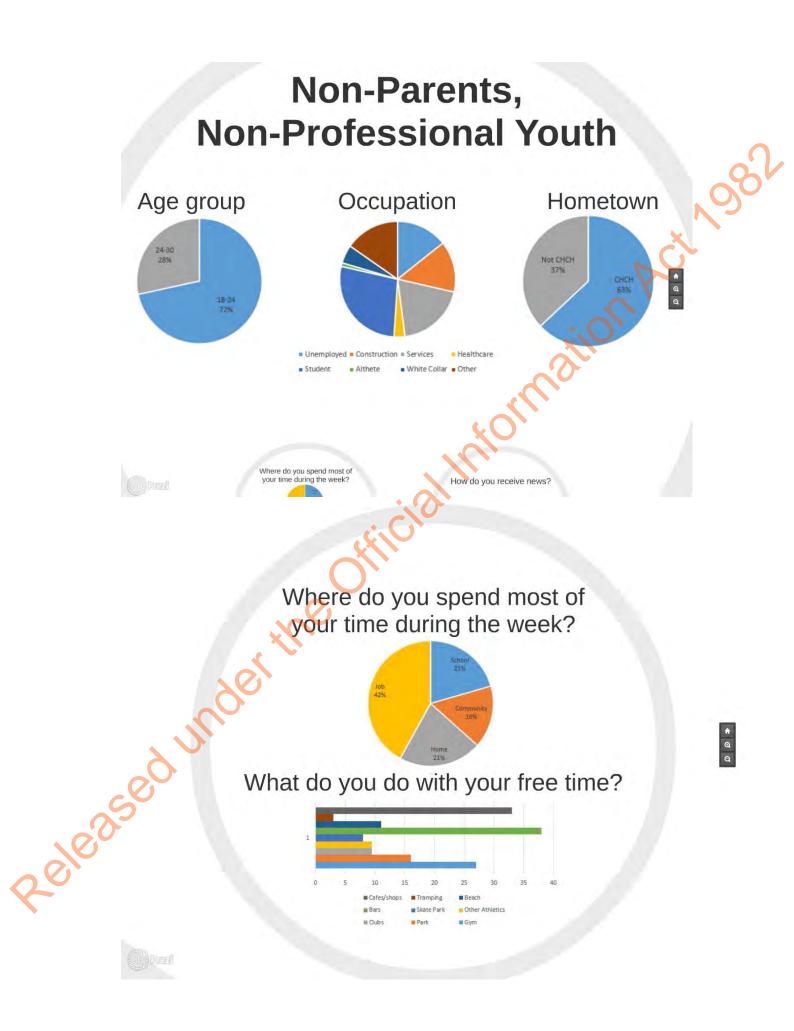
- · Events around the city
- Farmer's market set up a booth, have a table survey

ACt 1981

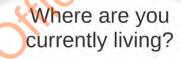
- Concerts @ Hornby arena
- Christchurch food trucks
- Go Green Expo
- Festivals like the Te Matatini Kapa Haka festival
- Hazed in the Square
- Events that target specific communities: Lyttleton Festival of Lights

(O) Prezi





How do you receive news?





10

20

Friends/family Magazine

30

40

50

III TV III Internet II Flyers

Also:

- Riccarton
- Shirley Central City
- Addington Burwood

ormai

1982

- Spreydon

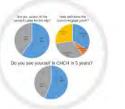
Where do you spend your free time?

Primarily:

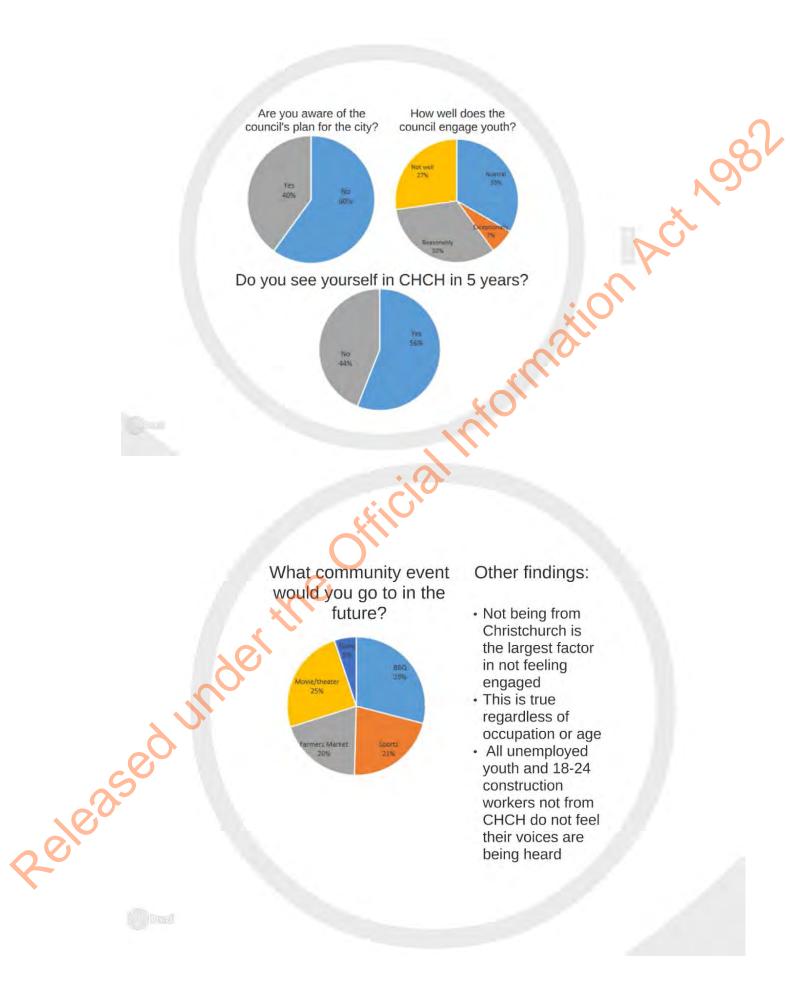
 Riccarton Shirley

Central City

- Also:
 - New Brighton
 - Addington
- Colombo



Released und



Results

- Young Parents spend most of their time at home with their children
- Online interactions is most preferred
 Young Professionals spend free time at bars or events
- Online surveys show potential
 Non-parents, non-professional youth spend free time at cafes, bars, and the gym
 - In person surveys worked well

Online Can be used to target • Oung families • Day care • After a community event • Vong Professionals • After a community event • Work specific emails • Non-parents, Nonprofessional youth • After a community event In person Can be used to target • Non-parents, Non-profes • Atus interchanger Much harder to reach • Young families • Young Professionals • Young Professionals • Young Professionals • Non-parents, Non-profes • Non-parents, Non-profes

- In person surveys worked well

rough

Online

- Can be used to target • Young families - Day care - After a community event - Parks • Young Professionals - After a community event - Work specific emails • Non-parents, Nonprofessional youth
 - After a community event

201025

In person

Can be used to target

- Non-parents, Non-professional youth
 - At bus interchange/stops

, ct 1982

Anc

Much harder to reach

- Young families
- Busy lives with childrenYoung Professionals
- Bars are used to unwindNon-parents, Non-professional
- youth
 Interrupting personal time is problematic

